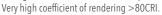
Revers 1 - 600mm L81 684BE

Technical description

Cylindrical shape fixed LED fitting with pole of various heights, extremely robust, with high IP protection, suitable for 2x80° degree direct $lighting \ \ , for outdoor use \ , for gardens, paths and squares application. This fitting is equipped \ with integrated LED \ modules.$ Body and top-pole in die-cast aluminium, complete with cylindrical diffuser in (PC) polycarbonate, screws in stainless steel AISI 304. Conical reflector in polished aluminium with rotationally symmetric wide distribution. Gasket in silicone rubber which guarantees a high resistance to water splashes. Powder paint with high resistance to external agents. LED light source COB and colour temperature (6000K).





Driver included. Input voltage 220-240 V AC/50-60Hz Temperature -20° +40° Life 30000h / 25°

Installation

Bollard

Size (mm)

200 x 200 x 600

Color

Grey 2

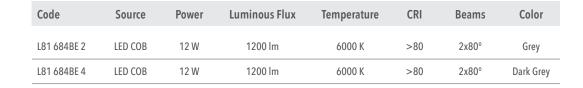


Dark Grey 4



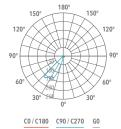












Accessories



Fast connector IP L93 062000



Bolts ø180 L92 012000